DID YOU KNOW?

about our...



Drop-In Anchor with Lip Bucket

Drop-in anchors are versatile medium duty anchors that deliver ample load bearing performance at shallow embedments. An expansion wedge inside the anchor is pushed towards the bottom end, thus producing expansion forces. The generated expansion force produces frictional resistance during anchor loading.

DROP-IN ANCHOR BUCKET KNURLED / 12X45 BITS / HANDLE

Part	QFind	Size	Length	Finish	Pack Qty	
			(mm)			
MDLMSYCM100030	MDL102	M10	30	Zinc Yellow Passivate	500	
MATR10	MAT109	M10	-	Zinc Plate / Plastic Handle	1	
SDS DRILL BIT	-	M12	45	-	2	

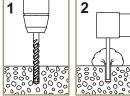
Handle for easy carrying



FEATURES

- · Suitable for light to medium duty loads
- · Setting tool provides visual check for correct installation
- Quick and easy to install
- · Immediate loading once correctly installed
- Bucket has a handle for easy carrying

INSTALLATION





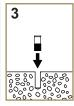
1. Drill the required hole diameter size

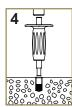
2. Clean the hole by blowing dust out.

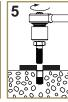
3. Install the anchor into the drilled hole.

4. Set the anchor by placing the setting tool

 $(d_{h=12mm})$ using the included drill bits.









- into the anchor and then hitting with a hammer until pin is set.
- 5. Install the fixture and the appropriate size bolt. (Recommendation: Use a torque wrench to install the bolt to specification.)
- 6. Installation is complete.



DROP-IN ANCHOR WITH LIP BUCKET MDKMSYCM100030

CONTENTS





DROP-IN ANCHOR WITH LIP MDLMSYCM100030





SDS DRILL BIT

Disclaimer: While every reasonable effort has been made to ensure that this document is correct at the time of printing, Hobson Engineering®, its agencies and employees, disclaim any and all liability to any person in respect of anything or the consequences of anything done or omitted to be done in reliance upon the whole or any part of this document.